Mass Flow Meters for Corrosive and Toxic Gases

FEATURES

- Direct monitoring of mass flow rate eliminates need for ancillary pressure and temperature sensing
- Stainless-steel flow body accommodates most corrosive and toxic gas applications
- Digital display of mass flow rate on flow body or in remote version for panel mounting
- Electronic output of mass flow rate for control or data-logging
- Large, straight sensor tube reduces contamination and maintenance down-time
- Platinum sensor eliminates zero drift and ensures long-term repeatability
- Primary standard calibration ensures starting point accuracy and NIST traceability
- CE Approved







DESCRIPTION

ierra Instruments' TopTrak™ 820S is designed for precise measurement of any process gas in ranges from 0 to 10 sccm to 0 to 500 slpm. Because all wetted materials are 316 stainless steel, the device accommodates most clean gases, including corrosives.

The 820S measures and displays the mass flow rate directly in any user defined gas mass units. The instrument display is tiltable over 180° for easy viewing and can be removed for remote panel mounting. A 0 to 5 VDC or 4 to 20 mA linearly output signal proportional to gas mass flow rate is provided for recording, data-logging or control.

TopTrak's outstanding accuracy is a function of a high-stability platinum flow sensor. This sensor has been continuously tested for over two years. The maximum deviation (drift) during that time was less than 0.5%. The sensor's large internal diameter also prevents the clogging and contamination often associated with capillary type thermal mass flow meters.

TopTrak's broad range of sizes, electronics, process connections and input/output options provide flexibility, versatility and ultimately, the ideal instrument package for your specific application.



www.sierrainstruments.com

The information contained herein is subject to change without notice.

LOW FLOW BODY

	FLOW RANGE	
	0 to 10 sccm	0 to 15 slm
Process Tubing	.25 (6.4)	.25 (6.4)

Fitting Type, .562-18 Thread ⁽¹⁾			
	Compression VCO VCR .125 or .25 (male) (male) .25 .25		
Dim. L	4.84 or 5.0 (122.9 or 127.0)	4.60 (116.8)	4.90 (124.5)

Note: (1) Metric fittings are available, consult factory.

MEDIUM FLOW BODY

FLOW RANGE, slm			
0 to 15 0 to 100			
Process Tubina	.25 or .375 (6.4 or 9.5)	.25 or .375 (6.4 or 9.5)	

Fit	tting Type, .562	-18 Thread	J (1)
	Compression VCO VCR .25 or .375 (male) (male) .25 or .25 or .25 or .375 .375		
Dim. L	6.27 or 6.39 (159.3 or 162.3)	5.81 or 6.25 (147.6 or 158.8)	6.13 or 6.43 (155.7 or 163.3)

Fitting Type, .75-16 Thread(1) VCO VCR Compression .375 or .50 (male) (male) .375 .375 12.19 11.89 or 12.17 11.75 Dim. L (302 or 309.1) (298.5)(309.6)

FLOW RANGE, slm 0 to 100

.375 or .5

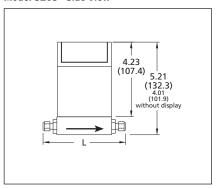
(9.5 or 12.7)

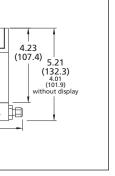
0 to 500

.50

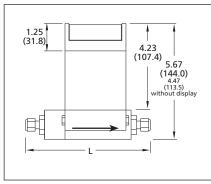
(12.7)

Model 820S—Side View





Model 820S—Side View

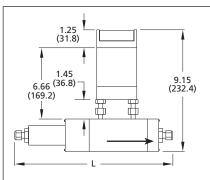


Model 820S—Side View

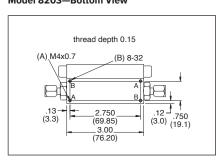
HIGH FLOW BODY

Process

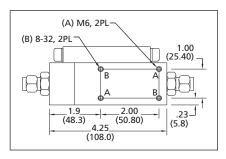
Tubing



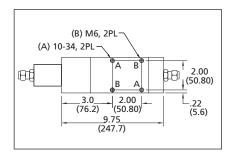
Model 820S—Bottom View



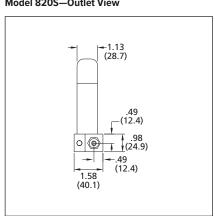
Model 820S—Bottom View



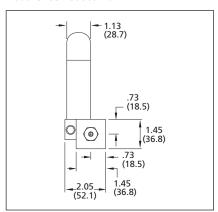
Model 820S—Bottom View



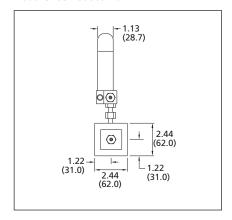
Model 820S—Outlet View



Model 820S—Outlet View



Model 820S—Outlet View



PERFORMANCE SPECIFICATIONS

Accuracy

 $\pm 1.5\%$ of full scale under calibration conditions including linearity over 15° to 25°C and 5 to 60 psia (0.3 to 4 bara)

If the meter is mounted with a vertical (up or down) flow path the following accuracy de-rating applies:

Operating Pressure				
Inlet Pressure Deviation ²	50 psig	100 psig	150 psig	
±1 psig	± 1.5% of full scale	± 1.5% of full scale	± 1.5% of full scale	
± 5 psig	± 3.8% of full scale	± 4.5% of full scale	± 5.3% of full scale	
± 10 psig	± 6% of full scale	± 7.5% of full scale	± 9% of full scale	

Notes: (1) Do not exceed 150 psig. (2) Difference between inlet pressure and calibrated pressure. Do not exceed \pm 10 psig.

Repeatability

± 0.5% of full scale

Temperature Coefficient

0.08% of full scale per °F (0.15% of full scale per °C), or better

Pressure Coefficient

0.01% of full scale per psi (0.15% of full scale per bar) or better

Response Time

800 ms time constant; six seconds (typical) to within $\pm\,2\%$ of final value over 25 to 100% of full scale

OPERATING SPECIFICATIONS

Gases

Most gases; check compatibility with wetted materials; specify when ordering

Mass Flow Rates

0 to 10 sccm to 0 to 500 slpm; flow ranges specified are for an equivalent flow of nitrogen at 760 mm Hg and 21°C (70°F); other ranges in other units are available (e.g., scfh or nm3/h)

Gas Pressure

500 psig (34 barg) maximum 30 psig (2 barg) optimum

Gas & Ambient Temperature

32 to 122°F (0 to 50°C)

Leak Integrity

5 X 10-9 atm cc/sec of helium maximum

Power Requirements

12 to 15 VDC, 15 VDC nominal, 100 mA maximum 24 VDC optional, specify when ordering

Output Signal

Linear 0–5 VDC, 1000 ohms minimum load resistance Linear 4–20 mA, 500 ohms maximum loop resistance

Display (optional)

3.5 digit LCD (0.6 in H)

PHYSICAL SPECIFICATIONS

Wetted Materials

316 stainless steel, Viton* "O"-rings standard Neoprene* and 4079 Kalrez* "O"-rings optional

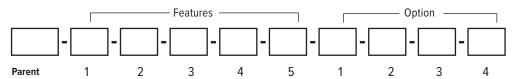
Options

See "Price List" for available CE options

	PRESSURE DROP ACROSS THE 820S						
Flow Meter	Flow rate		psi			Mbar	
Meter Fittings	(inch)	1/4	3/8	1/2	1/4	3/8	1/2
820S	100 sccm	.005	n/a	n/a	.309	n/a	n/a
820S	500 sccm	,006	n/a	n/a	.440	n/a	n/a
820S	1 slpm	.006	n/a	n/a	.475	n/a	n/a
820S	15 slpm	.11	.06	n/a	7.59	4.0	n/a
820S	20 slpm	.08	.03	n/a	5.50	2.0	n/a
820S	50 slpm	n/a	.3	.10	n/a	20.4	6.8
820S	100 slpm	2,0	.85	.30	136	58	20.4
820S	200 slpm	n/a	2.50	2.00	n/a	170	136
820S	500 slpm	n/a	n/a	8.5	n/a	n/a	578

[®] Viton, Neoprene, Kalrez, and Teflon are registered trademarks of DuPont.

ORDERING THE 822S/824S



Instructions: To order a 822S/824S please fill in each number block by selecting the codes from the corresponding features below and following pages.

Parent Nur	nber
822S	Top-Trak* Mass Flow Meter with Display. Flow body and sensor constructed of 316 stainless steel, Viton® "O"-rings. 3.5 digit LCD display. Linear, 0-5 VDC output signal; input power 12-15 VDC. 9 Pin "D" mating connector and 1/4-inch fitting. Calibrated for flow ranges from 0-10 sccm to 0-500 slpm equivalent nitrogen flow; 1.5% full scale accuracy; maximum temperature 122°F (50°C); maximum pressure 500 psig (34.5 barg) for horizontal orientation; maximum pressure 150 psig (10.3 barg) for vertical orientation. CE Approved.
824S	Top-Trak® Mass Flow Meter. Same as above with no display.

Feature 1:	Feature 1: Flow Body*		
L	822S-L with display (0-10 sccm up to 0-15 slpm)		
L	824S-L without local display (0-10 sccm up to 0-15 slpm)		
М	822S-M with display (0-15 slpm up to 0-100 slpm) (also see M100M)		
М	824S-M without local display (0-15 slpm up to 0-100 slpm)		
Н	822S-H with display (0-100 slpm up to 0-500 slpm) (also see M100H)		
Н	824S-H without local display (0-100 slpm up to 0-500 slpm)		

Note: All Slpm Flow Ranges Also Available In Nlpm

Feature 3: Elastomers	
OV1	Viton*. For low, medium and high flow bodies

Feature 4:	Input Power
PV1	12-15 VDC

Feature 5: Output Signal		
V1	0-5 VDC, linear	
V4	4-20 mA, linear	

Option 1: S	Option 1: Special Cals	
HP*	High pressure calibration. 100-500 psig maximum (6.9-34.5 barg)	
MP	Medium pressure calibration. 40-100 psig (2.8-6.9 barg)	
LF	Low Flow calibration. Required for 0-20 sccm full scale flow range or less	

^{*} Maximum pressure 150 psig (10.3 barg) for vertical flow orientation.

Option 2: Certificates	
МС	Material certificatesUS Mill certs on all wetted flow body parts
СС	Certificate of conformance

Feature 2: Fittings		
1	1/8-inch compression. For low flow bodies (maximum 5 slpm)	
2	1/4-inch compression. For low and medium flow bodies (maximum 50 slpm)	
3	3/8-inch compression. For low, medium and high flow bodies (maximum 300 slpm)	
4	1/2-inch compression. For medium and high flow bodies	
5	1/4-inch VCO. For low and medium flow bodies (maximum 50 slpm)	
6	1/2-inch VCO. For low and medium flow bodies	
7	1/2-inch VCO. For high flow bodies. (maximum 300 slpm)	
8	1/4-inch VCR. For low and medium flow bodies (maximum 50 slpm)	
9	1/2-inch VCR. For low, medium and high flow bodies	
10	6 mm compression. For low and medium flow bodies (maximum 50 slpm)	
11	10 mm compression. For medium and high flow bodies	
12	12 mm compression. For medium and high flow bodies	
13	1/4-inch FNPT adapter bushing. For low and medium flow bodies	
14	3/8-FNPT. For low and med flow bodies only.	

Option 3: O2 Cleaning	
ned for O2 service. orior to shipment.	

Option 4: Display	
RD ()	Remote Display. Maximum 100 feet available on Models 822S. Specify cable length in parentheses, \$1 per foot. Instruments ordered with remote display are not CE compliant

Note: Accessories must be entered as separate line items on your order.